

# CABLINE®-CAL Plug Housing Assembly

Part No. 20777-0\*\*T-01

## Packing Standard

2	S24386	September 6, 2024	K.Hara	T.Tanigawa	H.lkari
1	S19139	February 28, 2019	S.Yamaguchi	T.Masunaga	Y.Shimada
0	S17299	April 20, 2017	M.Ishimaru	-	H.Ikari
Rev.	ECN	Date	Prepared by	Checked by	Approved by

## CABLINE-CAL Plug Housing Assembly Packing Standard

1 .Product Name(s) and Parts Number(s)

Product Name Part Number

CABLINE-CAL Plug Housing Assembly 20777-0\*\*T-01

#### 2. Packing Material

			Tray			
Pos.	Measure	Pocket Width Refer Fig.2	Depth	Pocket QTY.	Shipping Carton	Packing Carton
30P	260 v 165	20.0 × 0.0	2.5	100	385 × 175 × 90	406 × 406 × 214
40P	360 × 165	29.0 × 8.0	3.5	(Total)	Outer	Outer

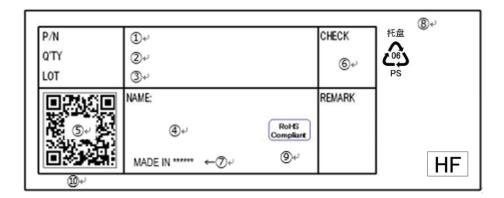
Pos	Plastic Bag	Desiccant	
P08	Size	Quantity (1 Bag)	
30P	700 × 600	3g × 1	
40P		oy n i	

#### 3. Packing Quantity

Pos.	Quantity In Ditch	Quantity In Tray	Quantity In Shipping Carton (Tray Quantity)	Quantity In Packing Carton (S Carton Quantity)
30P 40P	1	100	2000 (20 Trays)	8000 (4 Boxes)

## CABLINE-CAL Plug Housing Assembly Packing Standard

#### 4. Label



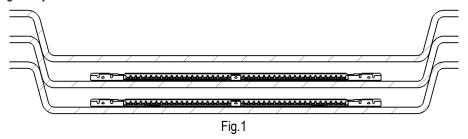
- 1 Part Number
- 2 Quantity
- ③ Ten Digits Product Lot Number



- 4 Product Name
- ⑤ QR Code
- 6 Check Stamp
- 7 Counrty of Origin
- 8 Recycle Mark and Compliance Mark
- 9 Logo Mark
- 10 Manufacture Name

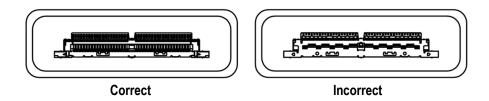
#### 5. Packing Method

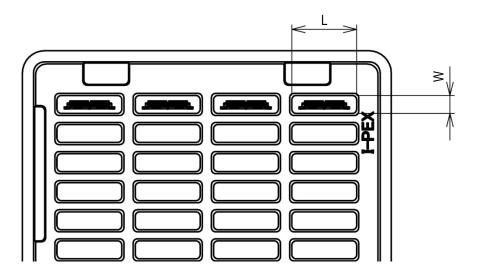
Direction of products putting in tray.



[NOTE] Piling the tray to the same direction and putting a lid on the tray with empty tray.

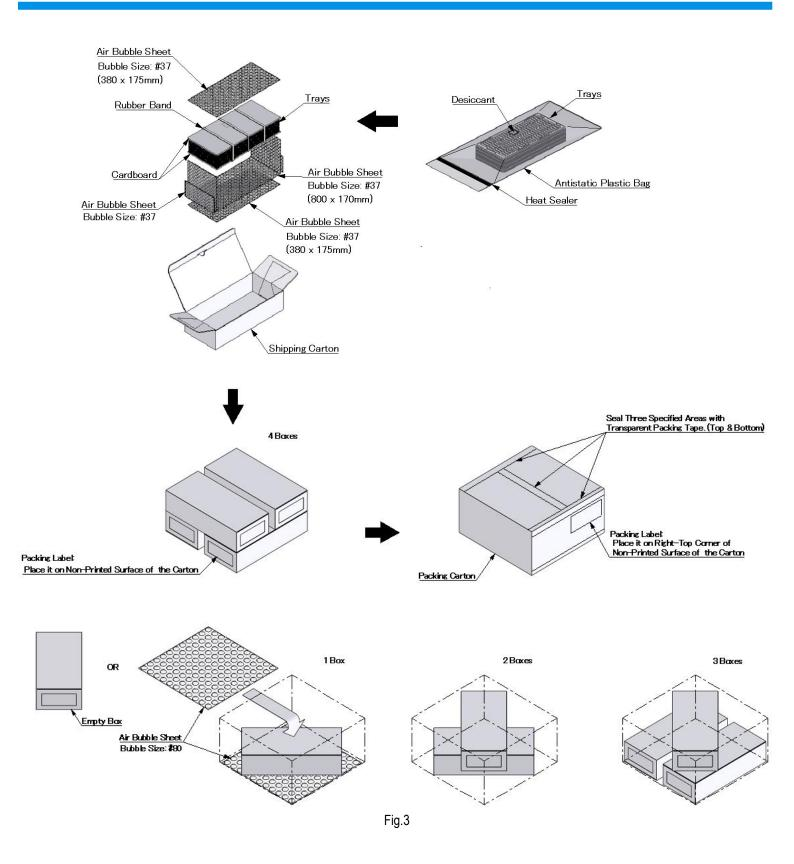
※ Move metal shell downward, and pack it.






Pos.	L	W	
30P	29.0	8.0	
40P	29.0	0.0	

Fig.2

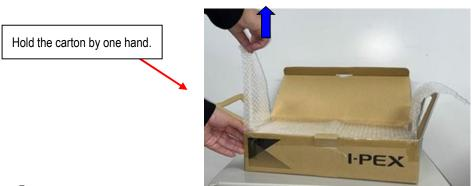


### CABLINE-CAL Plug Housing Assembly Packing Standard

\* Be careful of opening and closing the package, as the product may be damaged.




② Pull up the unfolded air bubble sheet to take out from the carton.



3 Methods for taking products out from the carton.





- \* Do not apply excessive load in the direction of tray thickness when unpacking
- \* When returning the trays to the carton, reposition the cushioning materials to the original condition .