
MINIFLEX® 3-BFN LK

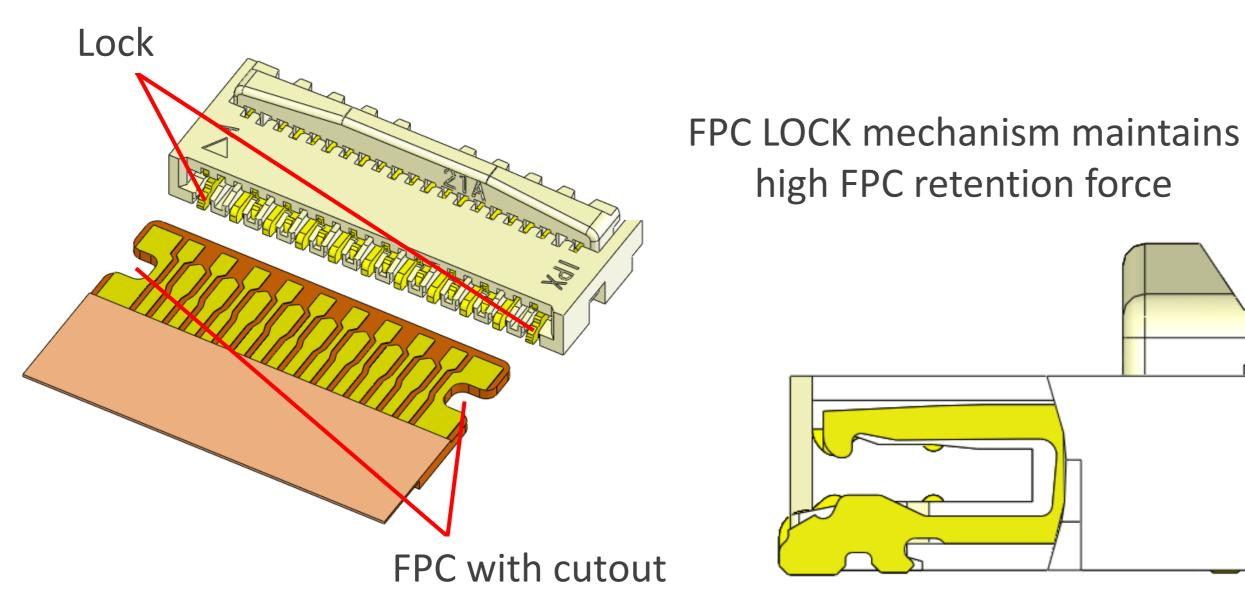
Mechanical lock, low profile (Height = 0.9 mm), 0.3 mm pitch, horizontal, backflip

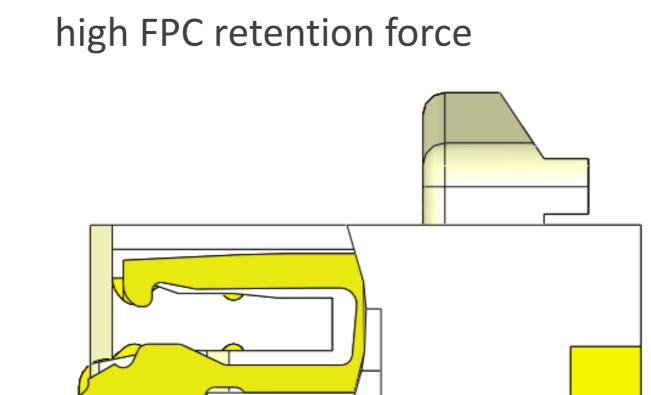
Product Specifications:		Short Actuator	Long Actuator	
Board Pitch (mm)		0.3		
Wiping Length (mm)		Contact A: 0.9		
		Contact B: 0.45		
Height		0.90 +/- 0.10		
Cizo (mm)	Width Depth	Formula: 2.1 + (0.3*?p)		
Size (mm)		Open: 2.55		
		Close: 3	Close: 3.5	
	Range	9-37 (odd)	29-71 (odd)	
Pin counts	Available	9, 11, 13, 15, 17, 19,		
I III COUITCS		21, 23, 25, 27, 29,	51, 53, 57, 61, 71	
		31, 33, 35, 37		

	Applicable FPC/FFC:				
	FPC/FFC Contact Pitch	0.3			
	FPC/FFC Contact Point	Top and Bottom			
	FPC/FFC Thickness (mm)	0.2 +/- 0.03			
7	·				



High FPC retention force with additional mechanical lock

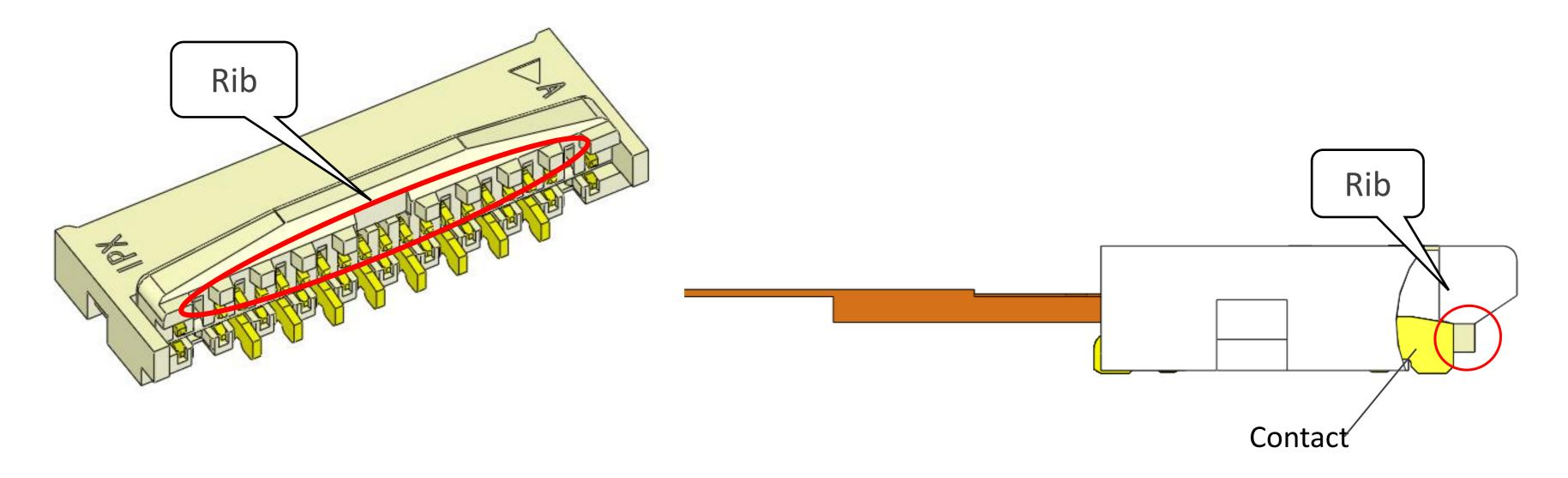




FPC retention force comparison (19 p)

MINIFLEX® 3-BFN LK	MINIFLEX® 3-BFN
11.34 N	6.7 N

Designed to prevent contact distortion

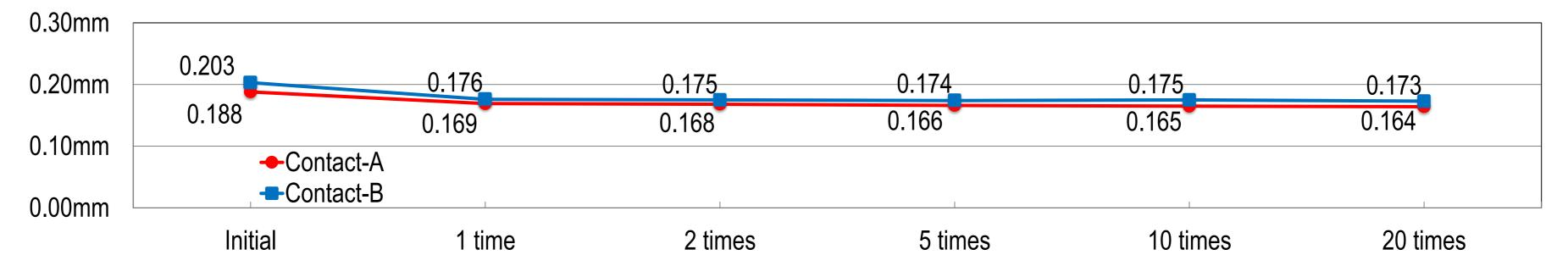


When opening the actuator, the ribs will prevent the contacts from being pulled up.

Usability for closing actuator without FPC

The connector will still function even if the actuator is accidentally closed without the FPC being inserted after the SMT process.

Connector will still function reliably (contact gap graph 35 pins before and after operating actuator without FPC inserted)



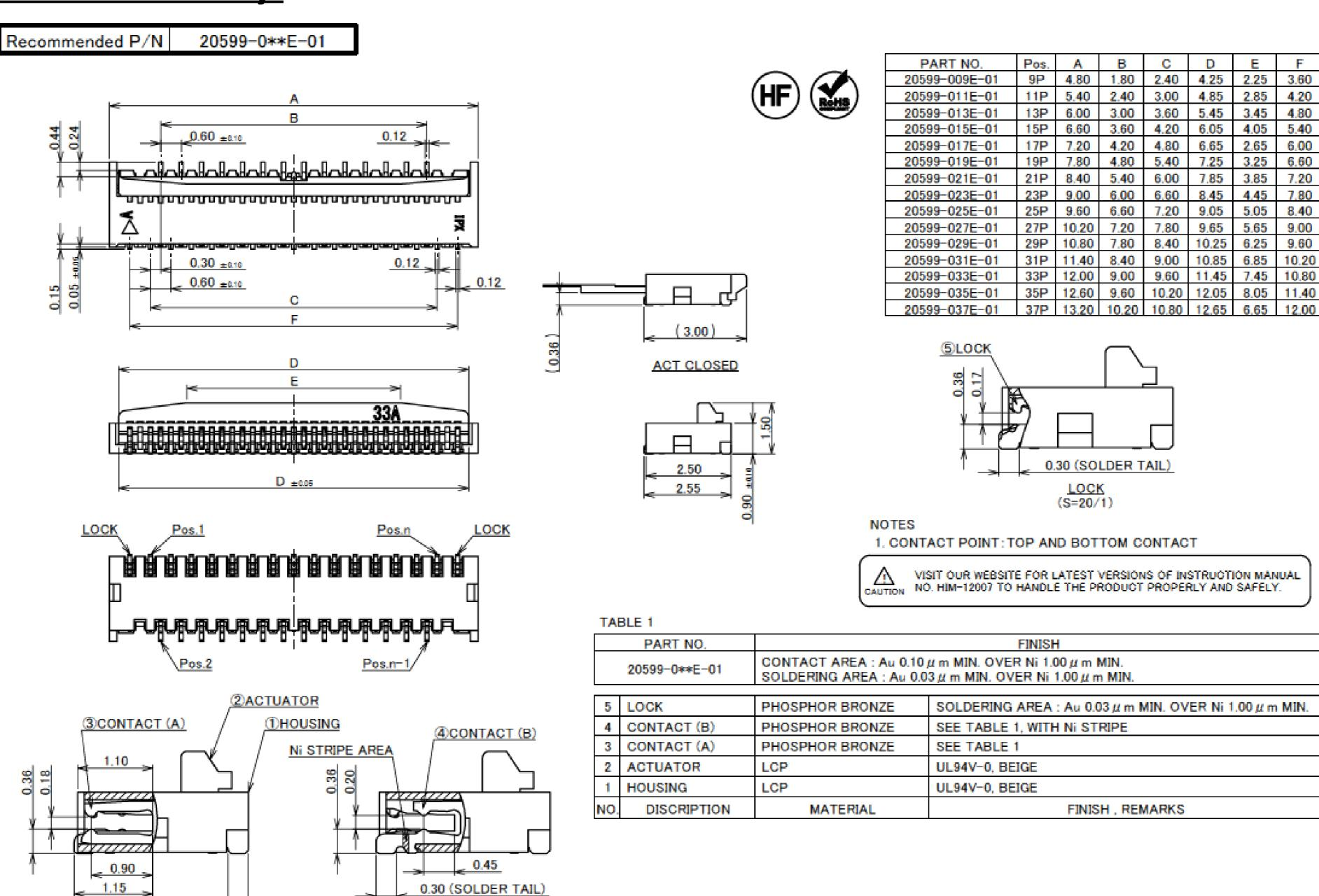
- Insertion force of connector goes up
- Retention force of connector does not change greatly



^{*} Please inquire for pin counts not listed or outside of the pin count range.

Component Parts Details

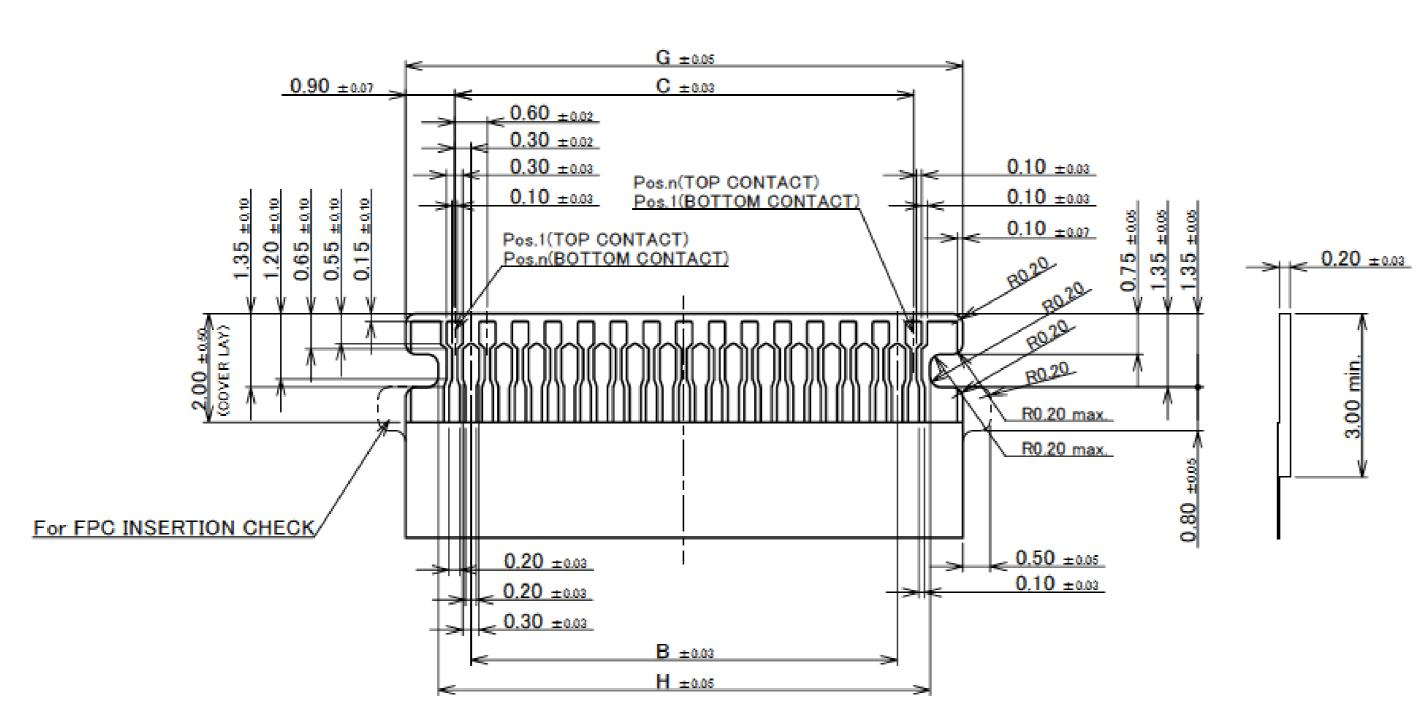
Connector Assembly





0.30 (SOLDER TAIL)

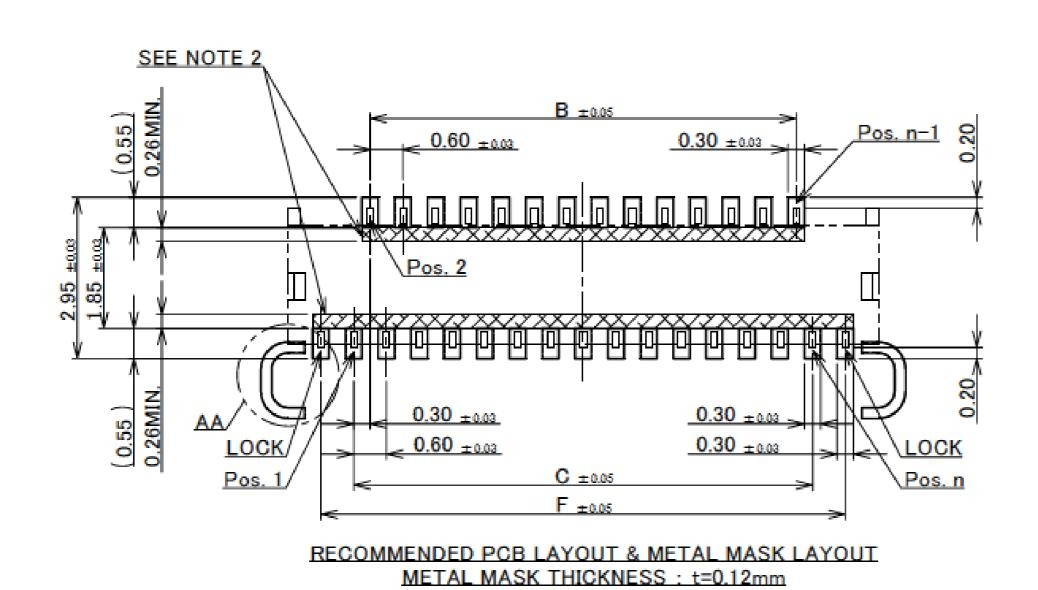
EVEN NUMBER PIN (S=20/1) ODD NUMBER PIN (S=20/1)

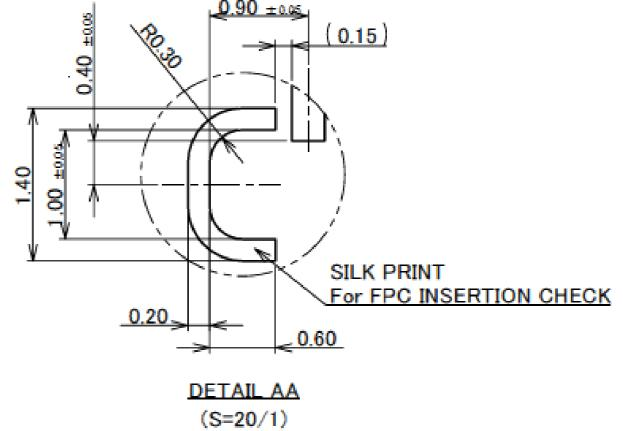


PART NO.	Pos.	В	O	F	G	H
20599-009E-01	9P	1.80	2.40	3.60	4.20	3.00
20599-011E-01	11P	2.40	3.00	4.20	4.80	3.60
20599-013E-01	13P	3.00	3.60	4.80	5.40	4.20
20599-015E-01	15P	3.60	4.20	5.40	6.00	4.80
20599-017E-01	17P	4.20	4.80	6.00	6.60	5.40
20599-019E-01	19P	4.80	5.40	6.60	7.20	6.00
20599-021E-01	21P	5.40	6.00	7.20	7.80	6.60
20599-023E-01	23P	6.00	6.60	7.80	8.40	7.20
20599-025E-01	25P	6.60	7.20	8.40	9.00	7.80
20599-027E-01	27P	7.20	7.80	9.00	9.60	8.40
20599-029E-01	29P	7.80	8.40	9.60	10.20	9.00
20599-031E-01	31P	8.40	9.00	10.20	10.80	9.60
20599-033E-01	33P	9.00	9.60	10.80	11.40	10.20
20599-035E-01	35P	9.60	10.20	11.40	12.00	10.80
20599-037E-01	37P	10.20	10.80	12.00	12.60	11.40


NOTES

 SOLDER RESIST SHALL BE APPLIED TO PREVENT SHORT CIRCUITS WHEN PLACING SIGNAL LINES ON GROUND AREA.

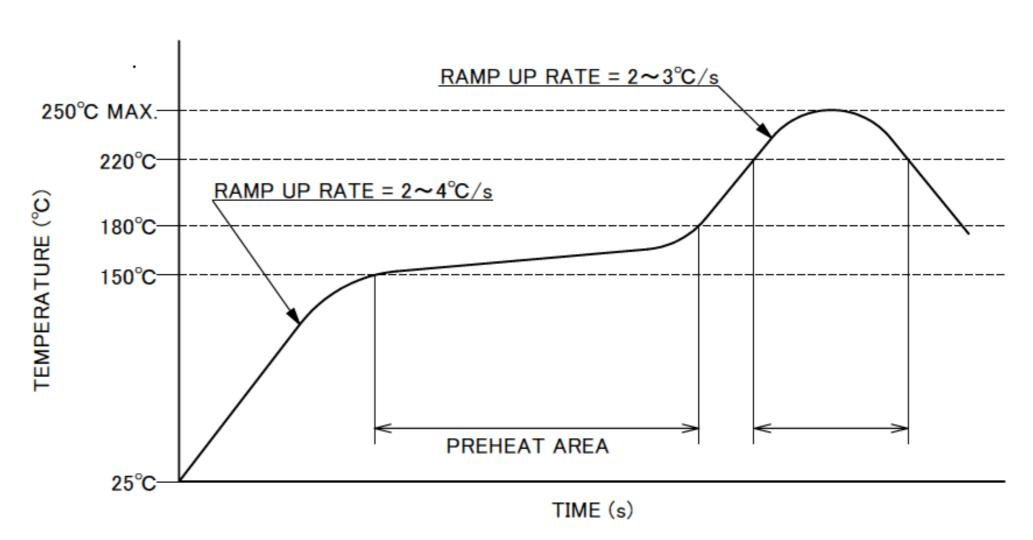




Rev.13



CONNECTOR ON RECOMMENDED PCB LAYOUT



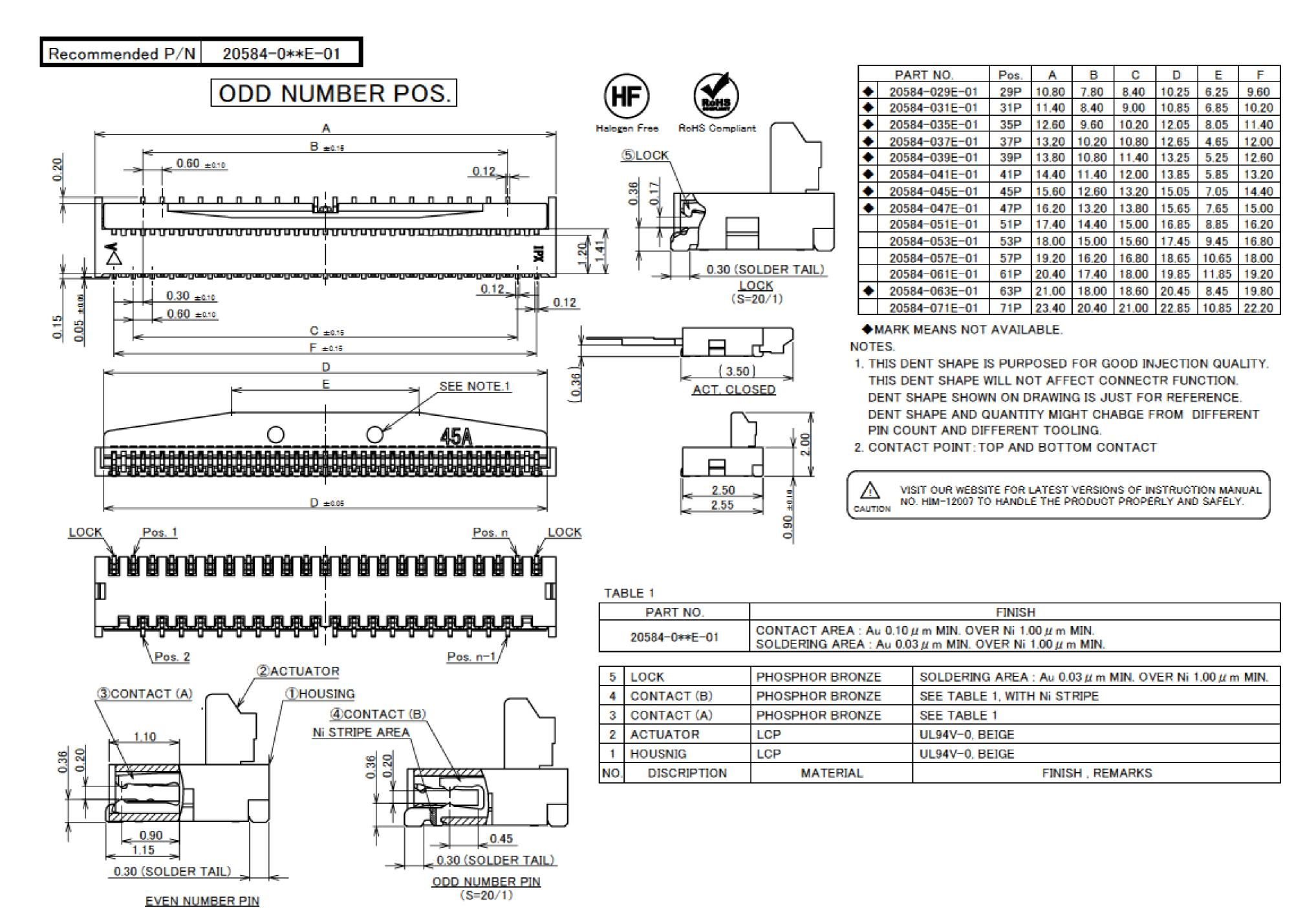
REFLOW TEMPERATURE PROFILE
SENJU METAL INDUSTRY CO., LTD.: M705-SHF(Sn96.5 Ag3.0 Cu0.5)



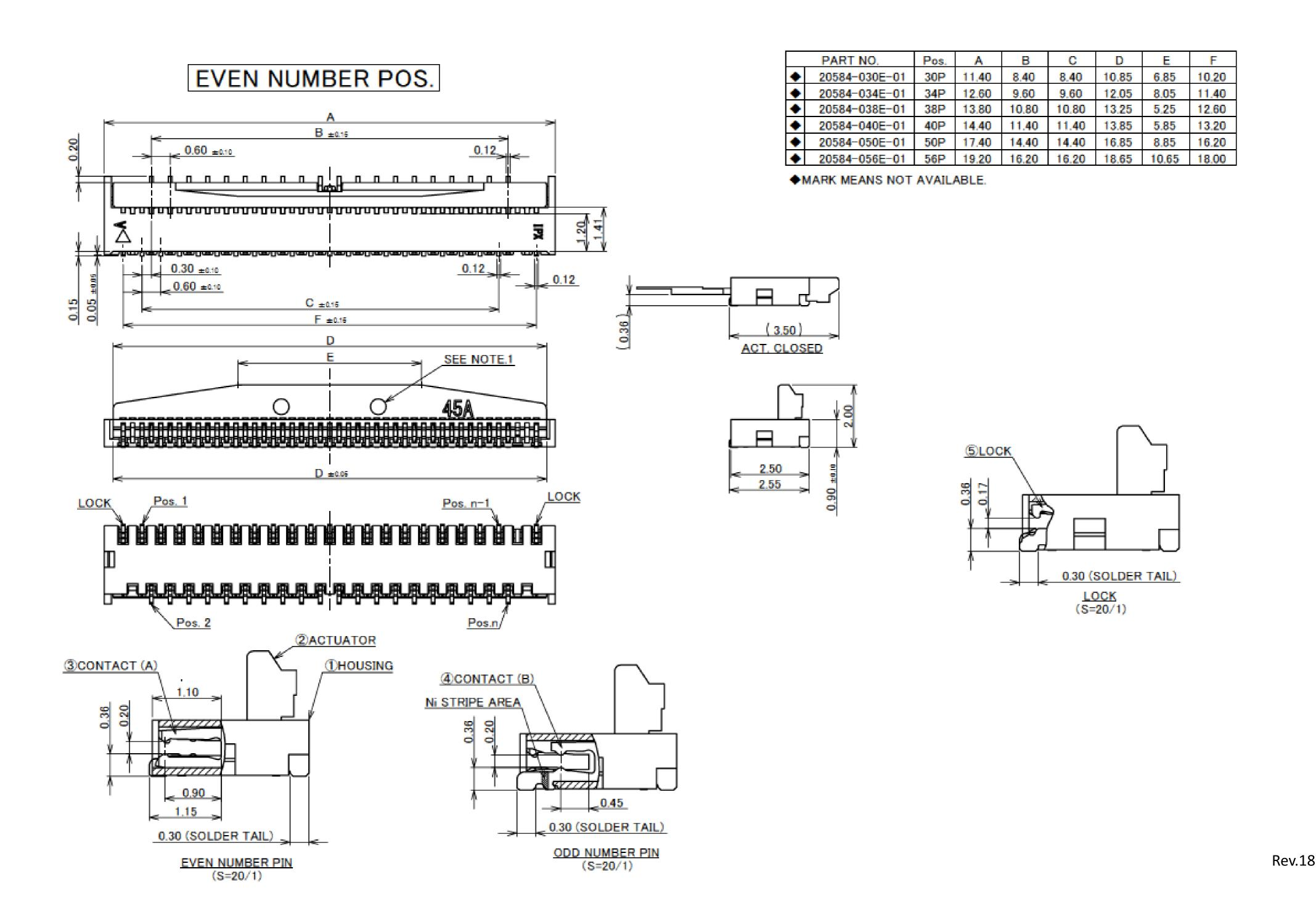
ITEMS	SPECIFICATION
RATING VOLTAGE	50V AC/DC (PER CONTACT)
RATING AMPERAGE	0.3A DC (PER CONTACT)
OPERATING TEMPERATURE	233~358K(-40°C~85°C)
OPERATING HUMIDITY	20~80%RH (NON-CONDENSING)
CONTACT RESISTANCE	INITIAL: 60mohm MAX. / AFTER TEST: ⊿40mohm MAX.
INSULATION RESISTANCE	100Mohm MIN.
DIELECTRIC WITHSTANDING VOLTAGE	AC250V 1min
DURABILITY	20TH CYCLES
ACTUATOR LOCKING FORCE (INITIAL / 20TH CYCLES)	INITIAL / 20TH CYCLES: $0.3N(31gf) \times (n + 2) MAX$.
ACTUATOR UNLOCKING FORCE (INITIAL / 20TH CYCLES)	INITIAL / 20TH CYCLES : $0.02N(2gf) \times (n + 2)$ MIN.
FPC RETENTION FORCE (INITIAL / AFTER TEST)	INITIAL: $0.13N(13gf) \times n + 1.0N MIN. / AFTER TEST: 0.10N(10gf) \times n + 1.0N MIN.$
COPLANARITY	0.10 MAX.
PRODUCT SPECIFICATION	PRS-1861
TEST REPORT	TR-13085
PACKING STANDARD	PST-13035
INSTRUCTION MANUAL	HIM-12007
APPEARANCE CRITERIA No.	QLS-A***

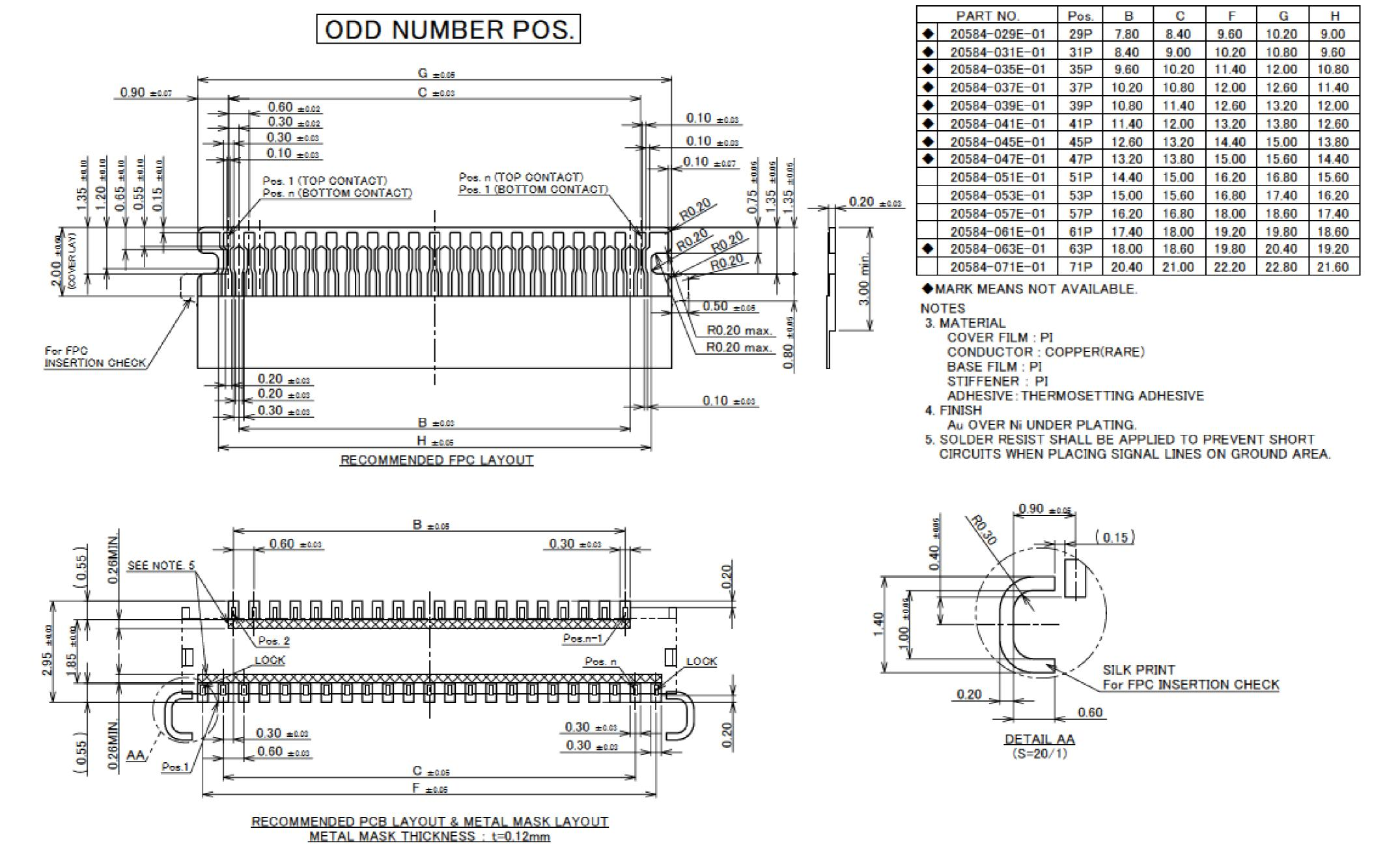
"n" IS THE NUMBER OF PIN

Rev.13

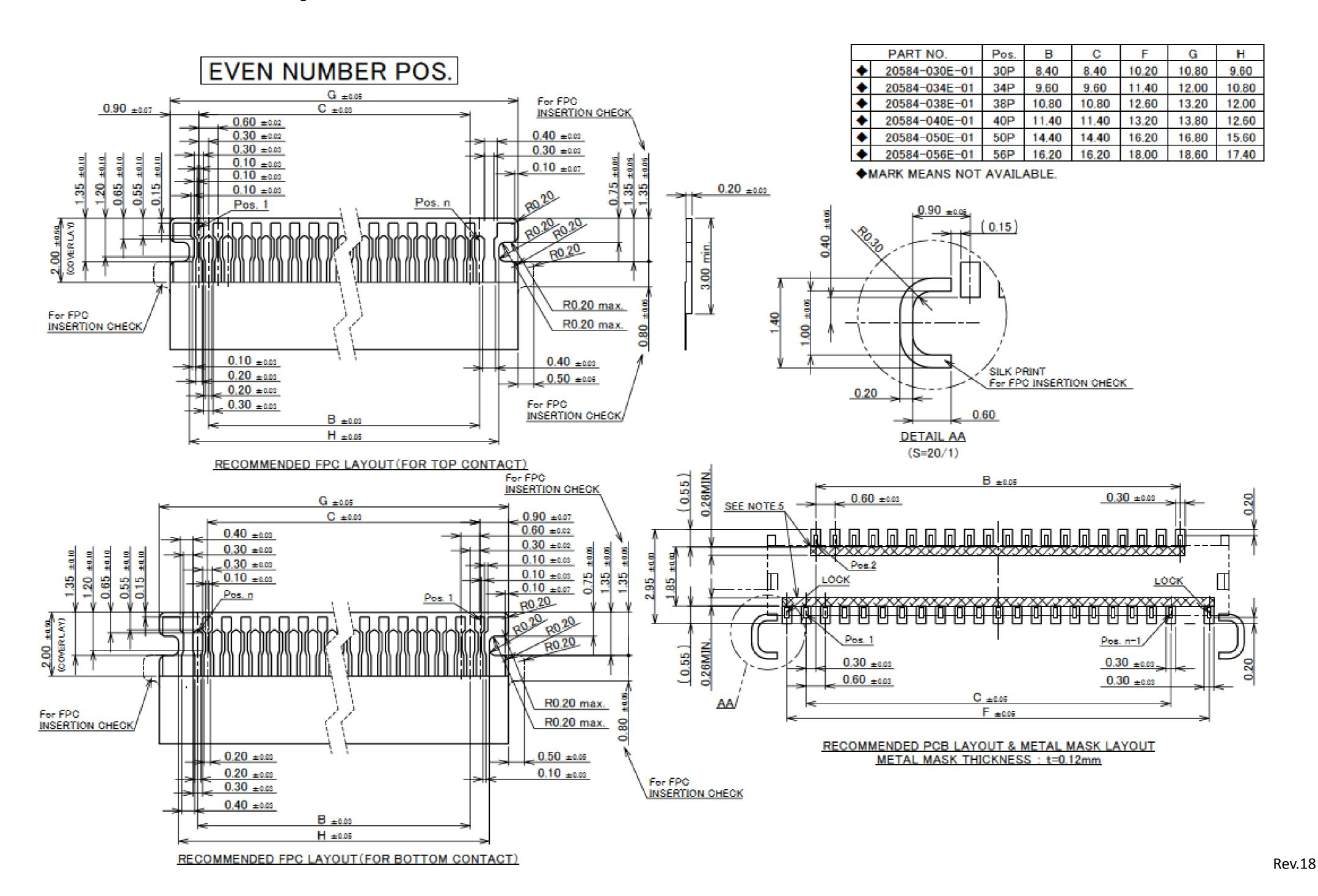



(S=20/1)

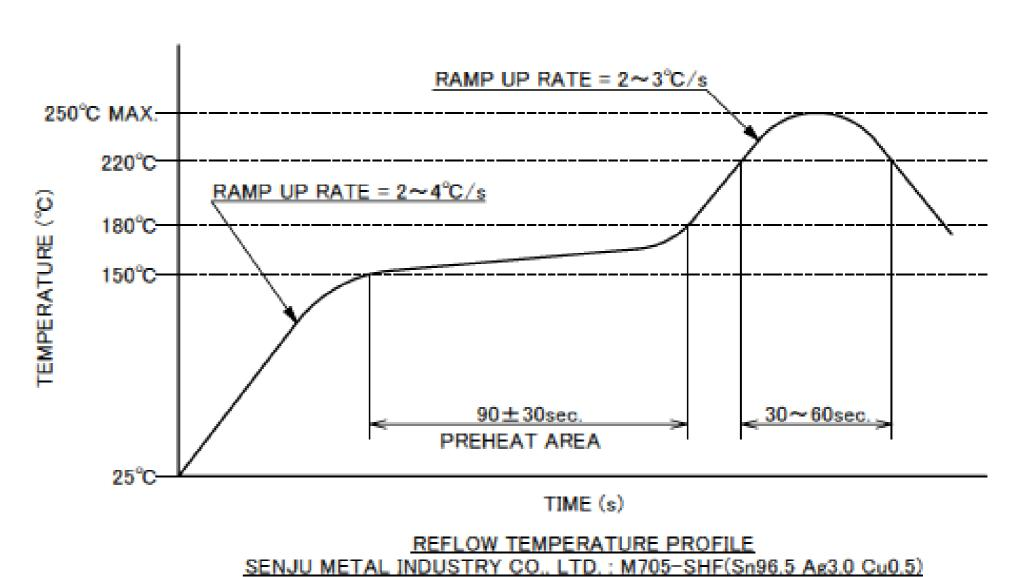












Rev.18


ITEMS	SPECIFICATION
RATING VOLTAGE	50V AC (PER CONTACT)
RATING AMPERAGE	0.3A DC (PER CONTACT)
OPERATING TEMPERATURE	233~358K (-40°C~+85°C)
OPERATING HUMIDITY	20~80%RH
CONTACT RESISTANCE	INITIAL: 60mohm MAX. / AFTER TEST: ∠40mohm MAX.
INSULATION RESISTANCE	100Mohm MIN.
DIELECTRIC WITHSTANDING VOLTAGE	AC250V 1min
DURABILITY	20 CYCLES
ACTUATOR LOCKING FORCE (INITIAL / 20 CYCLES)	INITIAL / 20 CYCLES 0.21N (21gf) \times (n + 2) MAX.
ACTUATOR UNLOCKING FORCE (INITIAL / 20 CYCLES)	INITIAL / 20 CYCLES 0.014N (1.4gf) × (n + 2) MIN.
FPC RETENTION FORCE (INITIAL / AFTER TEST)	INITIAL: 0.13N (13gf) \times n + 1.0N MIN. / AFTER TEST: 0.10N (10gf) \times n + 1.0N MIN.
COPLANARITY	0.10 MAX.
PRODUCT SPECIFICATION	PRS-1789
TEST REPORT	TR-13022
PACKING STANDARD	PST-13013
INSTRUCTION MANUAL	HIM-12007
APPEARANCE CRITERIA No.	QLS-A***

% "n" IS THE NUMBER OF PIN

Rev.18



Custom
Connectors
Available






AP series





MINIFLEX® series















EVAFLEX® series

I-PEX, MHF, CABLINE, NOVASTACK, ISH, IARPB, MINIFLEX, EVAFLEX, MINIDOCK and ZenShield are registered trademarks of I-PEX Inc. Please note that the contents in the catalog might be changed without prior notification. I-PEX Inc. assumes no responsibility for any inaccuracies or obligation to update Information on these documents. Please be sure to read and understand the latest "Precautions for Use" and "Instruction Manual" before you use our products. We shall not be responsible for any defects, damages or troubles in case you use our products without following the precautions for use. Please feel free to contact our sales representatives when you use our products for any applications that require very high reliability and safety, or that relate to human life (ex. nuclear power control, aerospace, transportation,

Contact your sales representative or more detailed information.

medical equipment, safety equipment etc.).

www.i-pex.com

