# MHF®-SW23

실장 패턴 2.3 x 2.3 mm, 대응 주파수 ~11GHz

**Product Specifications:** 

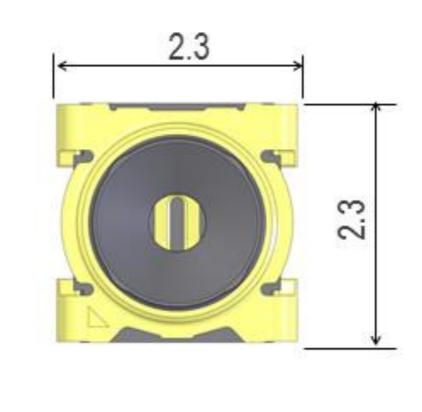
Trouble opcomeditions.			
Mated Height (mm max.)		1.35	
Rece. SMT Size (mm)		2.3 x 2.3	
Applicable Frequency		DC ~ 11 GHz	
Characteristic Impedance		50 ohm	
VSWR (L=100 mm)	3 GHz∼6 GHz	1.3 max.	
	6 GHz $\sim$ 11 GHz	1.5 max.	

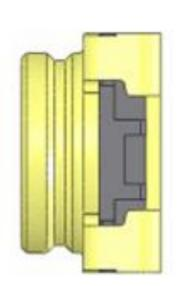
#### Applicable Standards (Reference Only):

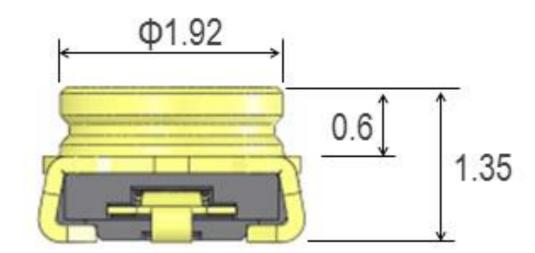
5G sub-6, Wi-Fi 6, LTE/LTE-Advanced, LPWA, Bluetooth, GPS



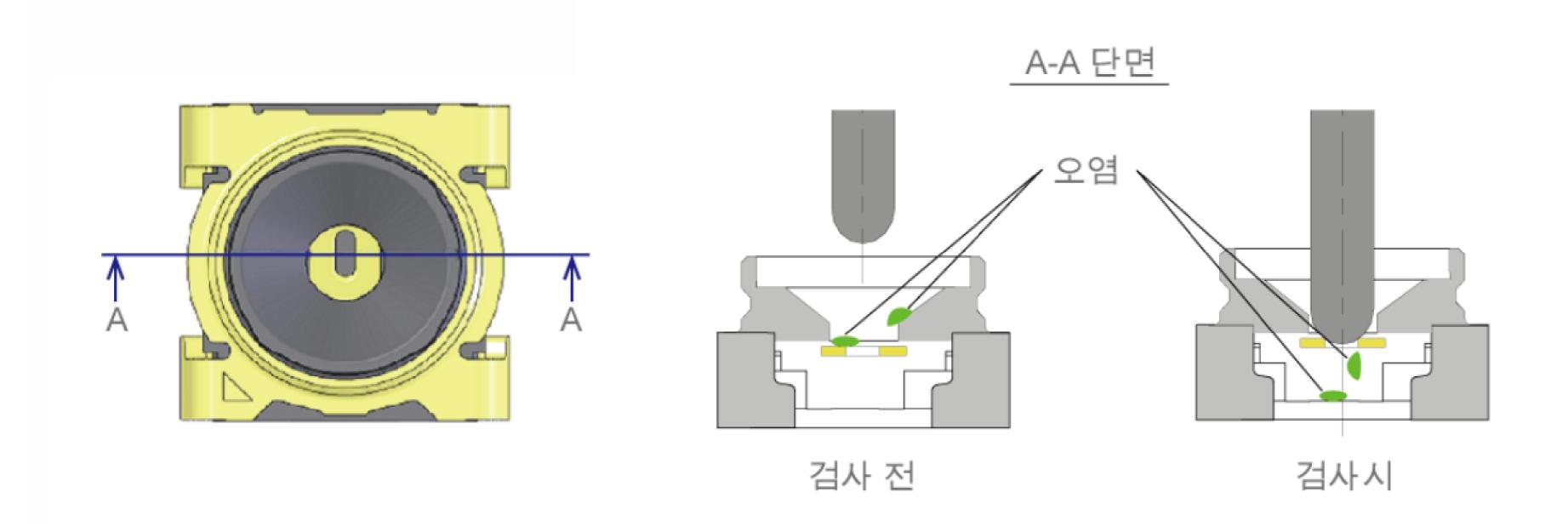
### → 실장 패턴 2.3 x 2.3 mm RF 모듈 안테나 검사용 커넥터



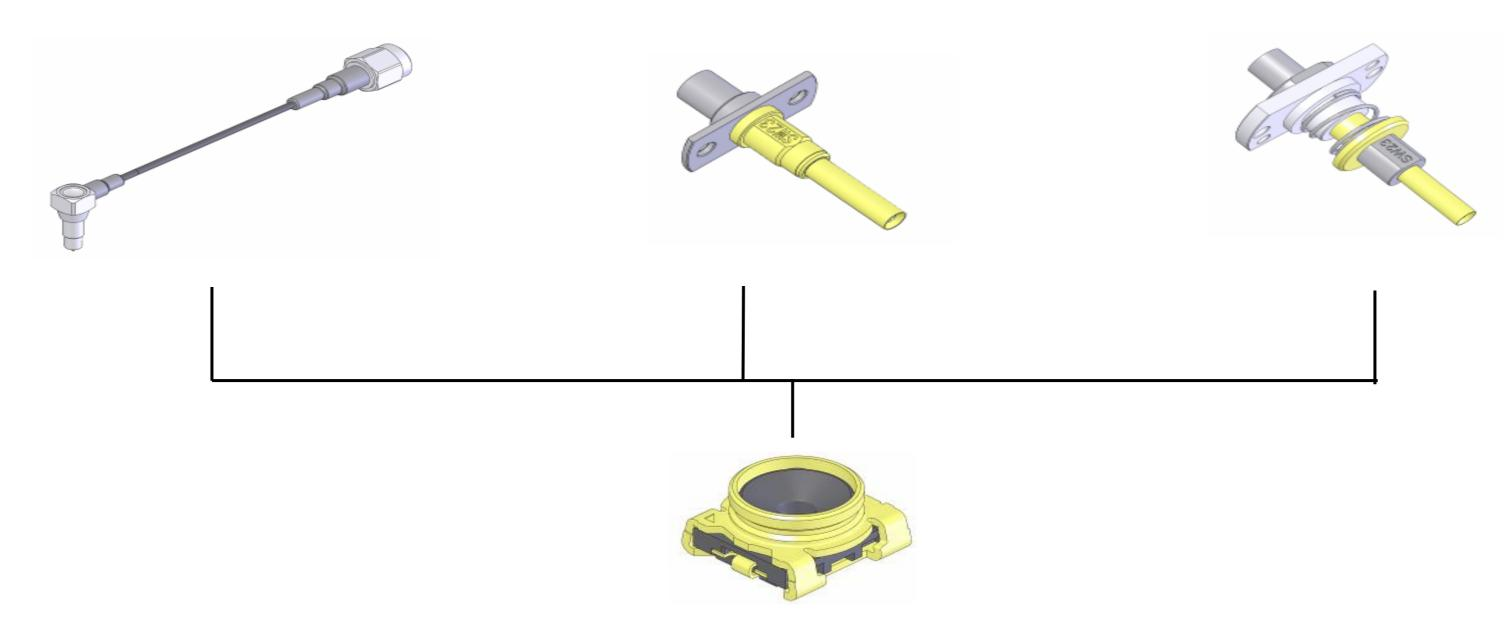




## 오염을 방지하는 내부 구조



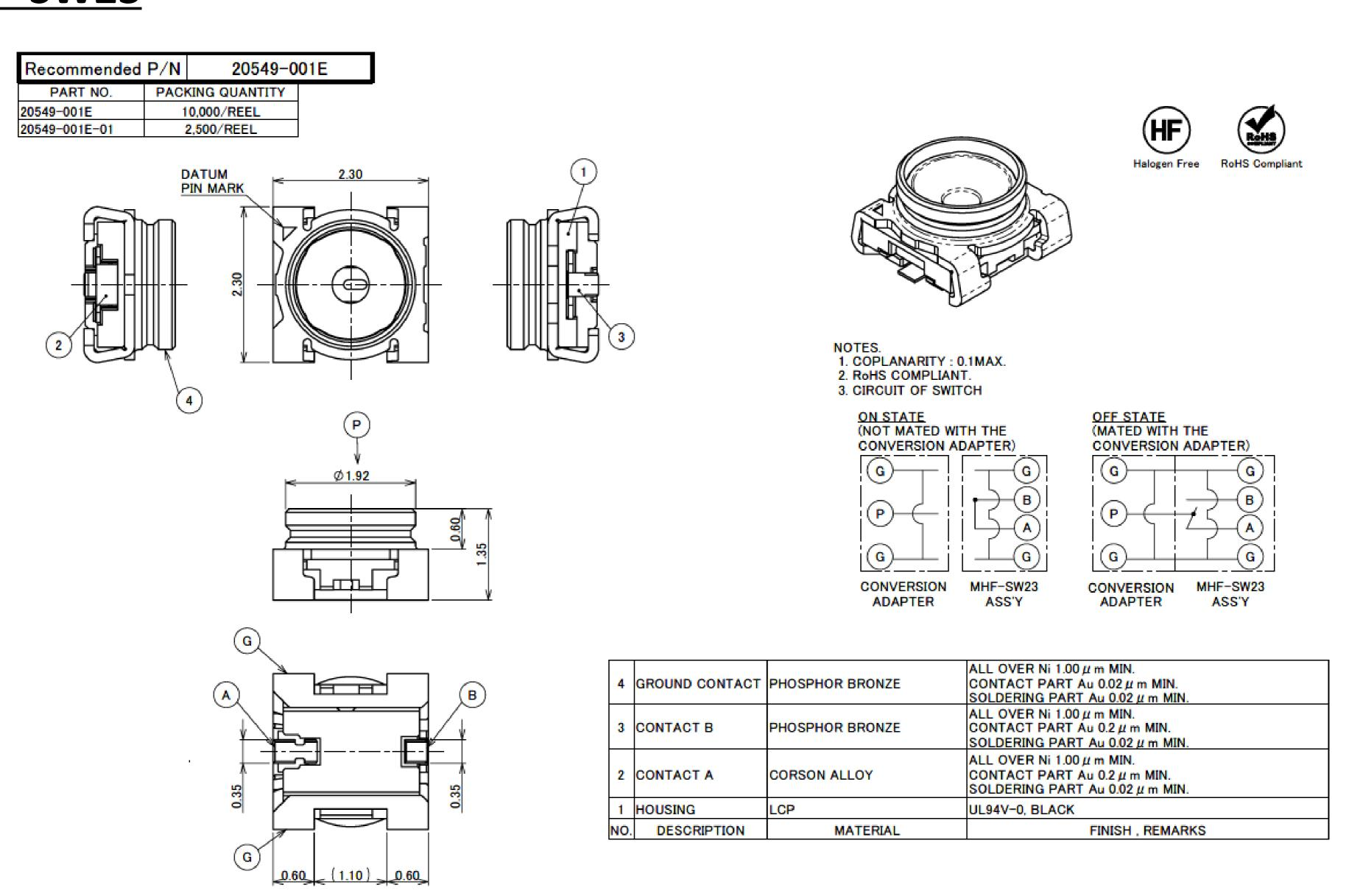
## 다양한 검사용 프로브 사용 가능





# Component Parts Details

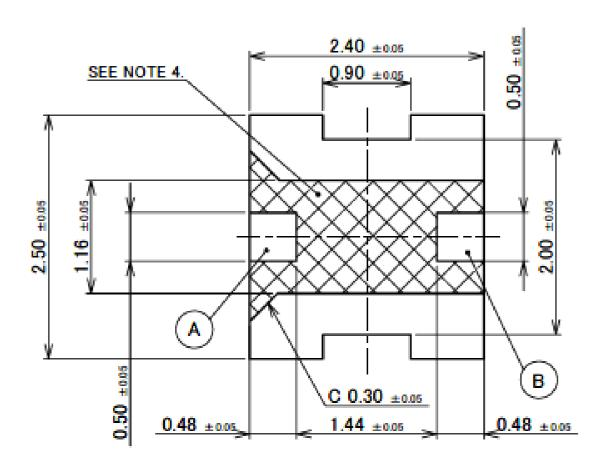
#### MHF®-SW23



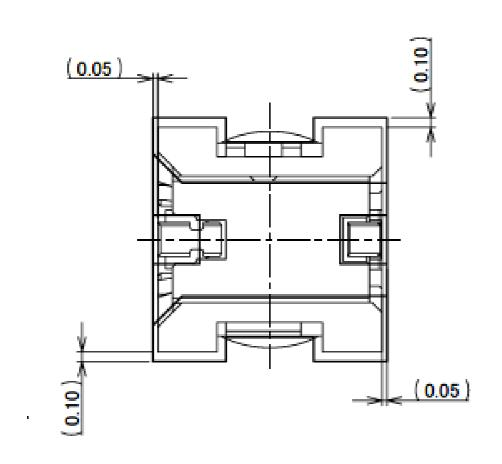


ITEMS	SPECIFICATION		
CONNECTOR PART NO.	20549-001E	20549-001E-01	
RATING POWER	2 W		
RATING FREQUENCY	DC ~ 11.0 GHz		
OPERATING TEMPERATURE	233 ~ 358 K (−40°C ~+85°C)		
OPERATING HUMIDITY	90% MAX. (NON-CONDENSING)		
VSWR	1.2 MAX. AT DC ~2.5 GHz, 1.3 MAX. AT 2.5 GHz ~ 6.0 GHz, 1.5 MAX. AT 6.0 GHz ~ 11.0 GHz		
MAIN CONTACT RESISTANCE	100 mohm MAX		
GROUND CONTACT RESISTANCE	100 mohm MAX		
INSULATION RESISTANCE	INITIAL: 1000 Mohm MIN. / AFTER TEST: 10 Mohm MIN.		
DIELECTRIC WITHSTANDING VOLTAGE	100 V AC, 1 MINUTE		
DURABILITY	100 CYCLES		
PRODUCT SPECIFICATION	PRS-1672		
TEST REPORT	TR-12041		
PACKING STANDARD	300-991	PST-12025	
INSTRUCTION MANUAL	HIM-13004		
APPEARANCE CRITERIA No.	QLS-A***		

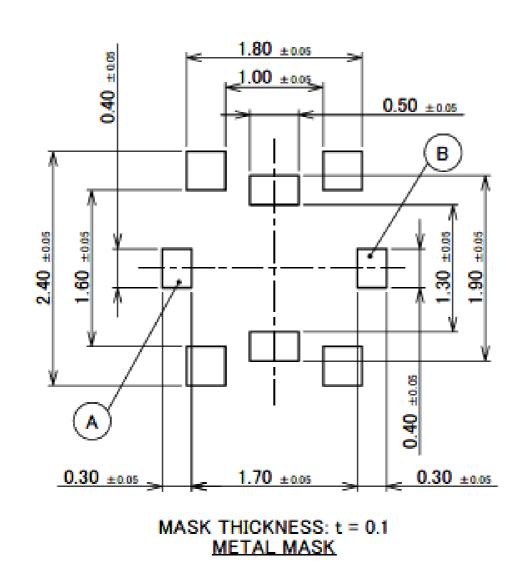
Rev.10

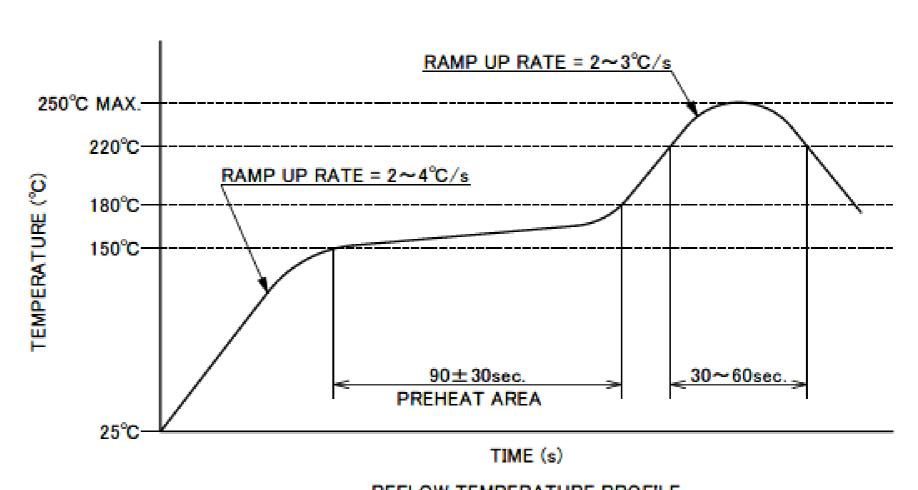


#### RECOMMENDED FOOTPRINT PATTERN



CONNECTOR ON RECOMMENDED FOOTPRINT PATTERN

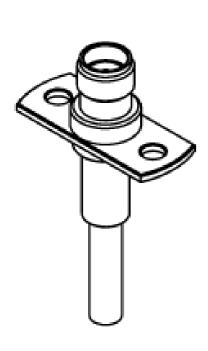


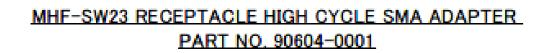


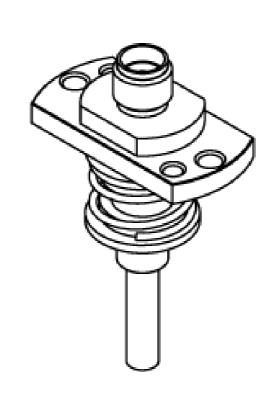
REFLOW TEMPERATURE PROFILE
SENJU METAL INDUSTRY CO., LTD.: M705-SHF(Sn96.5 Ag3.0 Cu0.5)

NOTES
4. NO GROUND, SIGNAL, AND RESIST IN THIS AREA.

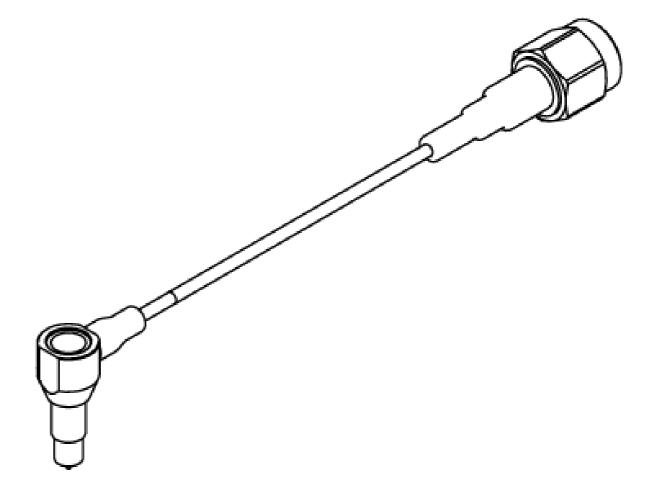
#### **Accessories for MHF®-SW23**







MHF-SW23 RECEPTACLE HIGH CYCLE F SMA ADAPTER
PART NO. 90605-0001



MHF-SW23 SMA ADAPTER CABLE
PART NO. 90582-0\*00


Rev.10




Custom Products Available









NOVASTACK® series









I-PEX, MHF, CABLINE, LIGHTPASS, NOVASTACK, ISH, IARPB, MINIFLEX, EVAFLEX, MINIDOCKS and ZenShield are registered trademarks of I-PEX Inc. Please note that the contents in the catalog might be changed without prior notification. I-PEX Inc. assumes no responsibility for any inaccuracies or obligation to update Information on these documents. Please be sure to read and understand the latest "Precautions for Use" and "Instruction Manual" before you use our products. We shall not be responsible for any defects, damages or troubles in case you use our products without following the precautions for use. Please feel free to contact our sales representatives when you use our products for any applications that require very high reliability and safety, or that relate to human life (ex. nuclear power control, aerospace, transportation, medical equipment, safety equipment etc.).

Contact your sales representative or more detailed information. www.i-pex.com



© I-PEX Inc. 2024 All rights reserved